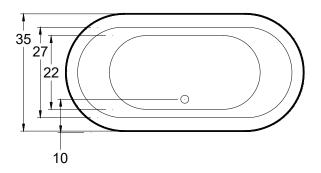
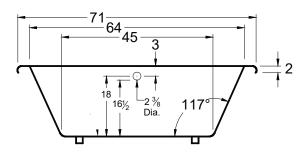



# LYNN™ 7135









#### **DIMENSIONS**

71" x 35" x 23" ( 1803 x 889 x 584 mm) Whirlpool Operating Gallons = 60 (Liters = 208) Gallon to Overflow = 80 (Liters = 303)

#### **MATERIAL**

Acrylic

### **TUB FLOOR**

Non -Textured

#### **UNDERMOUNT: YES**

- Americh tub decks are designed with a slight pitch toward the bathing well so water will drain into the tub. You must advise Americh if the tub will be undermounted and we will flatten the deck to ease installation.
- If tub has deck mounted controls, advise Americh of undermount and we will ship controls loose for field installation.
- When cutting undermount surface (ie, marble, granite, etc) always take dimensions directly from the unit.

## **APPROVALS & COMPLIANCE**



Americh products meet or exceed the following standards:

- Underwriters Laboratories (UL)
- Underwriters Laboratories Canada (cUL)
- ANSI Z124.1 ANSI A112-19.7
- ANSI A112.19.8

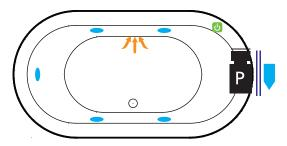
Contact Americh for additional approvals.

# **STANDARD EQUIPMENT**

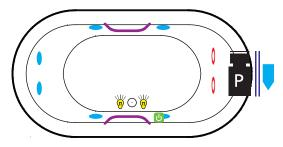
Adjustable leveling legs

# AMERICH, LYNN™ 7135

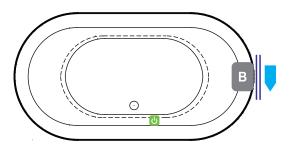
#### **BATHING SYSTEMS**



**Builder Series** 

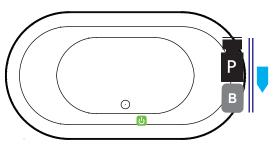


**Platinum Series** 

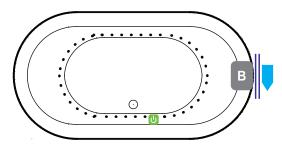


Airbath System II

**Luxury Series** 



Combination (pump and blower location only)



Airbath System V

#### **LEGEND**























MFG IDLabel

# **OPTIONAL ACCESSORIES**

- ANEX (Americh Nanobubble Experience)
- Chromatherapy\* Grab Bars: 9"\* 14" 16"
- High Density Insulation\*
- iBath Sound System
- Inline Heater (whirlpool only)
- Jets: Additional or Rotary\*
- Ozone System (whirlpool and/or Airbath only)
- Pillows: 12" \* Angle\*
- Remote Control Upgrade (select series only)
- Serenity Soak (tub only)
- Syllent Pump with Heated Air\*
- Thermal Comfort System (TCS used on opposite side of VSM)
- Trim Kit Upgrade\*
- Vibro Sonic Massage (VSM used on opposite side of TCS)
- Waste & Overflows Upgrades
  - Cable Drive Waste & Overflow\*
  - PVC Waste & Overflow +
  - Linear Waste & Overflow

#### (\*) Standard on Platinum Series

(+) Standard on Luxury Series

# **INSTALLATION TIPS**

- 1. Install according to Owner's Manual and local codes.
- 2. Always consult your local plumber for recommendations as installations will vary.
- 3. Any tub with whirlpool, Airbath or ANEX system requires an access panel (16"x20" minimum)
- 4. Template for undermounting tubs are available upon request. It is always recommended to wait for unit to arrive for accuracy.
- 5. The combination of multiple systems and options may require components to stick out and/or be remotely installed in the field.
- 6. Center Drain tubs with Linear Drain option may not use 9" Grab Bar option. Only 14" or 16" Grab Bar option is available with these units.
- 7. Hot water supply should be 65%-75% of tub capacity or greater.

# **ELECTRICAL REQUIREMENTS**

Americh recommends one 20 amp ground fault circuit interrupter (GFCI) for each power supply provided with the bathtub.